
Adapt



Accreditations





Designed & EN527-1:2001, manufactured EN527-2:2016+A1:2019, EN1729-2:2012+A1:2-15







Straight

Back-to-back

Return

Adapt is our vision for systems furniture in the contemporary office. Offering a new, flexible approach to office furniture design, it is perfect for matching desking with meeting tables and even executive desk design for the totally integrated look. Sleek and stylish with clean cut lines and balanced proportions, the Adapt benching solution is a real stand out in the modern office environment.




Bench desk system with shared, recessed legs for runs of desks Scalloped cut outs in the 25mm desktops allowing cables to pass through


Return desks allow for a greater working area for single & back-to-back desks

Cable tray and vertical risers to ensure complete cable control


Sliding top options to a maximum of 125mm for easy access to cable trays



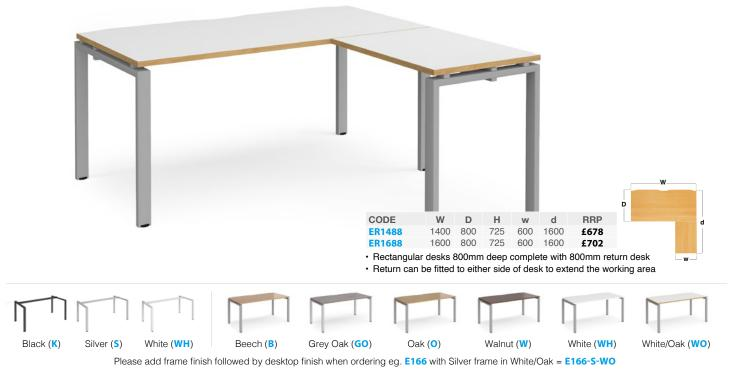
Single Desks 600mm



Single Desks 800mm



Single Desks with Returns





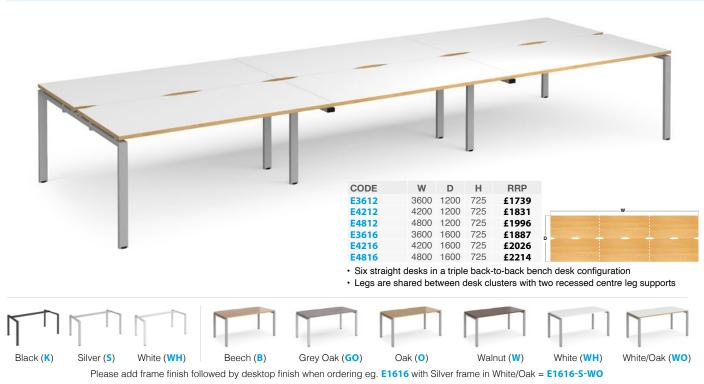
Extended sturdy steel framework and bench tops which take on a floating look

ADAPT

Double Back-to-Back Desks







RETURN DESK CLUSTERS

Back-to-Back Desks with Returns




Extended sturdy steel framework and bench tops which take on a floating look

Double Straight Desks with Returns




 $\boldsymbol{\cdot}$ Returns can be fitted to either side of desk to extend the working area

Four Desk Clusters with Returns



Single Desk Cable Trays

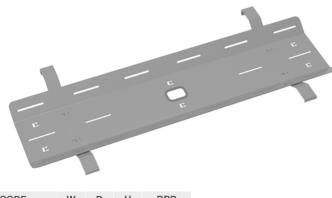


CODE	W	D	Н	RRP
ED12SCT	1000	100	60	£77
ED14SCT	1200	100	60	£87
ED16SCT	1400	100	60	£129

· Cable management tray to use on single straight desks

· Positioned under the desk so cables are out of the way but easily accessible

Central Drop Down Cable Trays & Brackets





CODE RRP W D Н ED12DCT 1000 320 60 £137 ED14DCT 1200 320 60 £145 ED16DCT 1400 320 60 £151

· Shared cable tray which sits central to two back-to-back desks

· Cables can run between two trays for effective cable management & drops down

Mass Vertical Cable Riser



· Front panel can be removed quickly and easily to gain access to wires



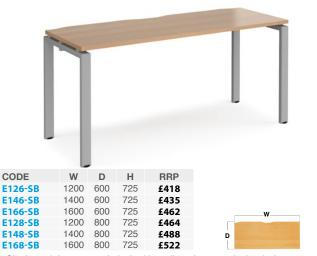
Please add metal finish when ordering eg. EDCR in Silver = EDCR-S

ADAPT

ADAP

STARTER DESKS

Single Starter Units



· Single straight starter unit desk with scalloped cut outs in the desktops · Extend into a modular bench desk system with single desk add-on units

Start simple Then Adapt easily!

Offering choice is essential when creating a space for an agile workforce, and Adapt's thoughtful design and versatile components help you to do more with less.

The flexibility of bench desking allows for easy reconfiguration and expansion of the work area as one project is completed and a new team moves into the space.

Black (K)



CODE	W	D	Н	RRP	
E1212-SB	1200	1200	725	£766	W
E1412-SB	1400	1200	725	£794	a second second second second
E1612-SB	1600	1200	725	£853	Contraction of the
E1216-SB	1200	1600	725	£817	D
E1416-SB	1400	1600	725	£862	A STREET, STRE
E1616-SB	1600	1600	725	£927	

 Two straight starter unit desks back-to-back with scalloned out outs. · Extend into a modular system with back-to-back desk add-on units

Each bench desk configuration starts with a starter unit which can be back-to-back desks, double back-to-back desks, or triple back-to-back desks. Choose your starter unit width, depth and colour

Then simply add your add-on units.

Start & Add







Please add frame finish followed by desktop finish when ordering eg. E166-SB with Silver frame in Beech = E166-SB-S-B

Back-to-Back Starter Units

White/Oak (WO)

Single Add-on Units

CODE W D Н RRP E126-AB 1200 600 £278 725 E146-AB 1400 600 725 £296 E166-AB 1600 600 725 £324 1200 E128-AB 800 725 £310 E148-AB 1400 800 725 £333 п E168-AB 1600 800 725 £364



Two straight add-on unit desks back-to-back with scalloned out outs

Use with back-to-back desks to extend into a modular system

Single straight add-on unit desk with scalloped cut outs in the desktops
Use with single desks to extend into a modular system



How it works

Today's benching solution has improved flexibility, mobility, and easy access to power and data, which make it the ideal solution for open plan offices to facilitate interaction and collaboration among workers. These desk clusters are available in numerous sizes, leg colours and desktop finishes, with screen options and bespoke cable management solutions – everything an office needs to create a happy, healthy, high performing working environment.

Please note:

Don't mix 600mm deep desks with 800mm deep desks, and don't mix 1200mm deep with 1600mm deep back-toback desk clusters. You can't mix fixed tops and sliding top desks.



ADAPT SLIDING	G TOP DESK CLUSTERS
	Back-to-Back Desks - Sliding Tops
	CODE V D H RRP STE1212 1200 1200 725 £978 STE1412 1400 1200 725 £1018 STE1612 1600 1200 725 £1018 STE11616 1200 725 £1018 F1645 STE11616 1600 1600 725 £1045 STE1616 1600 1600 725 £1106 STE1616 1600 1600 725 £1105 • Two straight desks back-to-back with scalloped out-out-in the tops • Desktops slide forward up to 125mm allowing greater cable access
	Double Back-to-Back Desks - Sliding Tops
	CODE W D H RRP
	STE2412 2400 1200 725 £1600 STE2812 2800 1200 725 £1680 STE3212 3200 1200 725 £1821 STE2416 2400 1600 725 £1851 STE2816 2800 1600 725 £1851 STE3216 3200 1600 725 £2007 • Four straight desks in a double back-to-back bench desk configuration • Desktops slide forward up to 125mm allowing greater cable access
	Triple Back-to-Back Desks - Sliding Tops
	CODE W D H RRP STE3612 3600 1200 725 £2220 STE4212 4200 1200 725 £2338 STE4812 4800 1200 725 £2556 STE3616 3600 1600 725 £2594 STE4816 4200 1600 725 £2833 • Six straight desks in a triple back-to-back bench desk configuration • Desktops slide forward up to 125mm allowing greater cable access
	Beech (B) Grey Oak (GO) Oak (O) Walnut (W) White (WH) White/Oak (WO) ed by desktop finish when ordering eg. STE1616 with Silver frame in Walnut = STE1616-S-W

SLIDING TOP STARTER & ADD-ONS

Back-to-Back Starter Units - Sliding Tops



1200 1600 STE1216-SB 725 £1045 STE1416-SB 1400 1600 725 £1106 1600 1600 725 STE1616-SB £1185

Two straight desks back-to-back with scalloped cut outs in the tops

· Desktops slide forward up to 125mm allowing greater cable access



STE1616-AB 1600 1600 725 £829

· Two straight add-on unit desks back-to-back with tops that slide forward · Recessed leg is positioned in the centre of the bench desks

1= **Sliding tops**

Adapt desks with sliding tops are the perfect solution to y bench desk needs, with the helping hand of having easy access to the cables and cable trays between the desks.

Black (K)

Silver (S) White (WH)

Beech (B)

Grey Oak (GO)

Oak (O)

Walnut (W) Please add frame finish followed by desktop finish when ordering eg. STE1616-AB with Silver frame in Walnut = STE1616-AB-S-W

White (WH) White/Oak (WO)